# Agenda Item 9

# NHS

Leicester, Leicestershire and Rutland

## HEALTH OVERVIEW AND SCRUTINY COMMITTEE – 2 NOVEMBER 2022

## LLR COVID-19 & FLU VACCINATION PROGRAMME

## REPORT OF THE DEPUTY DIRECTOR OF LLR VACCINATION PROGRAMME

#### Purpose of the Report

1. The purpose of this report is to provide an update on the autumn and winter COVID-19 and flu vaccination programme for the eligible population resident within Leicester, Leicestershire and Rutland.

#### Policy Framework and Previous Decisions

- In August 2022, the government published its acceptance of Joint Committee on Vaccination and Immunisation (JCVI) guidance to offer a COVID-19 autumn booster to increase immunity in those at higher risk of severe COVID-19 during winter 2022 to 2023. As per this guidance, those eligible are:
  - Residents in care homes for older adults and their staff;
  - Frontline health and social care workers;
  - All adults aged 50 years and over;
  - Persons aged 5 to 49 years in a specific clinical risk group;
  - Persons aged 5 to 49 years who are household contacts of people with immunosuppression;
  - Persons aged 16 to 49 years who are carers.
- 3. The NHS Evergreen vaccination offer continues to be available to:
  - Everyone aged 5 (on or before 31 August 2022) and over can get a first and second dose of the COVID-19 vaccine.
  - People aged 16 and over, and some children aged 12 to 15, can also get a booster dose.
  - People aged 5 and over who had a severely weakened immune system when they had their first or second dose will be offered an additional primary dose (third dose) before any booster doses.
- 4. The NHS influenza (flu) immunisation programme 2022-23 confirms those eligible are:
  - All children aged 2 or 3 years on 31<sup>st</sup> August 2022

- All primary school aged children (from reception to year 6);
- Those aged 6 months to under 65 years in clinical risk groups;
- Pregnant women;
- Those aged 65 years and over;
- Those in long-stay residential care homes;
- Carers;
- Close contacts of immunocompromised individuals;
- Frontline health and social care staff.

#### **Background**

- 5. COVID-19 Vaccination Programme
  - For this phase of the local COVID-19 vaccination programme, the choice and accessibility of the vaccination offer surpasses previous LLR campaigns, with a greater number of GP practices and community pharmacists participating, supplemented by hospital hubs and some non-NHS sites.
- Dedicated roving vaccination teams started visiting care homes to vaccinate residents and staff from w/c 5 September. To date 74% of the older adult care home population across LLR have been vaccinated. Housebound people have also been prioritised with a dedicated mobile vaccination team working in conjunction with GPs and community pharmacists.
- 7. The formal launch of the autumn campaign on 12 September opened up to people aged 75 years and over and self-declaring health and social care workers initially. Over time, other eligible groups of people have been invited to take up their autumn booster vaccination offer. Whilst GPs have been inviting their own patients to be vaccinated, individuals are free to choose to access their vacation offers from wherever they choose, i.e. community pharmacist, Glenfield drive-through, etc.
- 8. People who are eligible may be offered their COVID-19 booster and a flu jab at the same time, subject to supply, with the doses approved to be co-administered.
- 9. Two mobile vaccination units operate across LLR. Collaborative intelligence and insight carefully select optimum 'heart of the community' locations based on deprivation, low vaccine uptake, high footfall.
- 10. A dedicated roving team targets and are sited in prime locations based on partnership intelligence and insight located in areas of deprivation and low vaccination uptake.
- 11. Bespoke work continues to focus on vaccine inequality to improve access, convenience and information in relation to both the flu and COVID-19 vaccination offers. Such work includes homeless/rough

sleepers, asylum seekers, pregnant women, immunosuppressed patients, disadvantaged groups, etc.

- 12. In addition to existing activity, preparatory work is underway in the event of a national request to accelerate the programme to mitigate broader pressures on the NHS as a whole. This surge planning involves increasing operational capacity across all sites and may include opening new sides to further address vaccine inequalities.
- 13. **Flu**

The 2022-23 flu programme began as usual from 1 September with sites vaccinating when locally procured vaccine allows. As at 20th October 2022, 222,371 (23.95%) vaccination doses had been given to the total eligible population, some 880,607.

#### **Background Papers**

14. None.

#### Circulation under the Local Issues Alert Procedure

15. None.

#### **Officer to Contact**

16. Kay Darby, telephone: 07960 144648, email: kay.darby1@nhs.net

#### List of Appendices

 Appendix 1: COVID-19 Vaccination Programme Estate Appendix 2: COVID-19 Vaccination Programme Coverage Appendix 3: Flu Vaccination Programme Uptake Appendix 4: Flu & COVID-19 Vaccination Co-administration Appendix 5: COVID-19 Autumn Vaccination Performance Appendix 6: COVID-19 Autumn Vaccination Ethnicity Uptake Appendix 7: LLR ICS COVID-19 Vaccination Uptake Performance by JCI Cohort & National / Midlands Comparison

#### Equalities and Human Rights Implications

 All local NHS vaccination programme activity is subject standard operational procedures, clinical assurance, risk assessments and is fully compliant with JCVI guidance and NHSE protocols to adhere to equalities and human rights guidance and regulations.

#### Appendix 1: COVID-19 Vaccination Programme Estate

Site Name	Provider		
	· ·		
Astill Lodge Pharmacy	Astill Lodge Pharmacy		
Belgrave Pharmacy	Belgrave Pharmacy		
Boots - Fosse Park	Boots		
Brennans Pharmacy - Ibstock	Brennans		
Burton Street Car Park	Mr Pickfords		
Cosby Pharmacy	Village Pharmacy		
Countesthorpe Chemist	Countesthorpe Chemist		
Delivery Pharmacy - Jacknell Road	Delivery Pharmacy		
Evans Pharmacy	Evans Pharmacy		
Glenton R & Sons Ltd	Glenton R & Sons Ltd		
Hamilton Pharmacy	Hamilton Pharmacy		
Healthcare Pharmacy Ltd	Healthcare Pharmacy Ltd		
HMS Pharmacy	HMS Pharmacy		
Jalaram Community Centre	Patels Chemist		

Barwell Medical Centre	Fosseway PCN			
Community Health Centre	Leicester City Central PCN			
Fosse Medical Centre	Millennium PCN			
Glenfield Surgery	G3 PCN			
Heath Lane Surgery	Bosworth PCN			
Humberstone Medical Centre	Salutem PCN			
Kibworth Medical Centre	Cross Counties PCN			
Latham House - MSV	MSV PCN			
Maples Family Medical Practice	Hinckley Central PCN			
Market Harborough Medical Centre	Market Harborough PCN			
Measham Medical Unit	NWL PCN			
Merridale Medical Centre	City Care Alliance PCN			
Northfield Medical Centre	South Blaby & Lutterworth			
Rosebery Medical Centre	Charnwood Federation			
Springfield Road Medical Centre	Aegis PCN			
St Peters Health Centre	Leicester Foxes PCN			
Sturdee Road	Leicester City South PCN			
The Charnwood Practice	Belgrave & Spinney PCN			
Thorpe Astley Community Centre	North Blaby PCN			
Two Steeples Medical Centre	Oadby & Wigston PCN			
Uppingham Surgery - Rutland	Rutland PCN			
Victoria Park Health Centre	Leicester City & Uni PCN			
Westcotes Health Centre	Orion PCN			

# **GPs & locations**

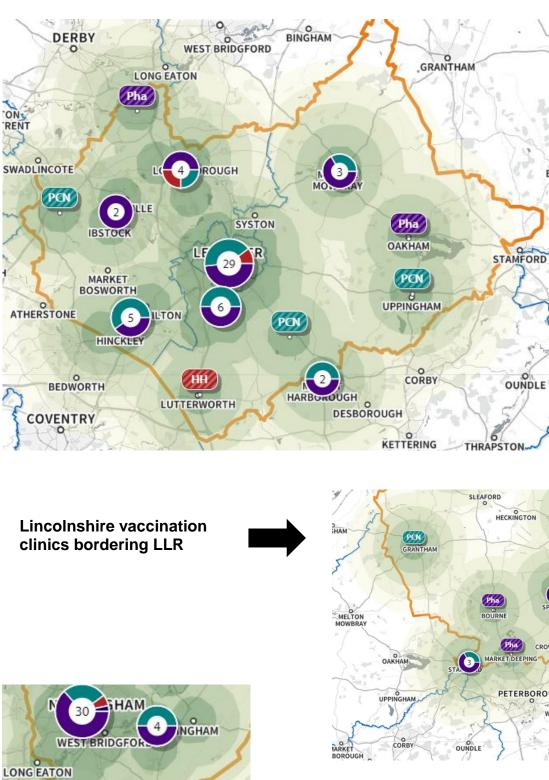
Site Name	Provider		
	× .		
KM Brennan Chemist	Brennans		
Masons Chemist	Masons Chemist		
Medicure Pharmacy	Medicure Pharmacy		
Melton Pharmacy	Melton Pharmacy		
Melton Road (Omcare)	Omcare Pharmacy		
Mistry Pharmacy	Mistry Pharmacy		
Mr Pickfords	Mr Pickfords		
Oakwood Pharmacy	Oakwood Pharmacy		
Pearl Chemist	Pearl Chemist		
Rutland Late Night Pharmacy	Rutland Late Night Pharma		
Saffron Lane Pharmacy	Saffron		
Severn Pharmacy	Severn Pharmacy		
St Theodore's Church	Wymeswold Pharmacy		
Vision Pharmacy - Leicester	Vision Pharmacy		

#### Hospital hubs

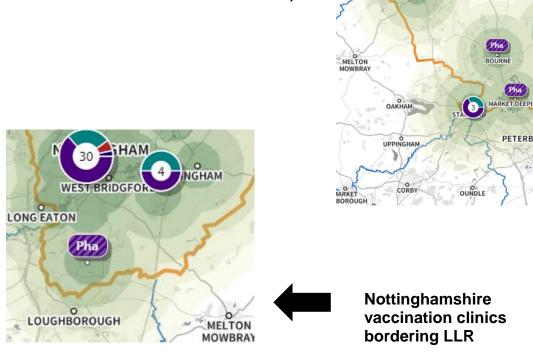
- Feilding Palmer Hospital
- Glenfield Hospital
- Leicester General Hospital
- Leicester Royal Hospital
- Loughborough Hospital

#### Other clinic locations:

- Highcross shopping centre
- Drive-through at County Offices, Glenfield
- Burton Street, Melton Mowbray
- Mobile vaccination vehicles
  operating across LLR



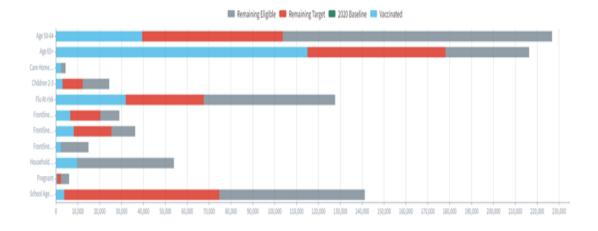
**Appendix 2: COVID-19 Vaccination Programme Coverage** 

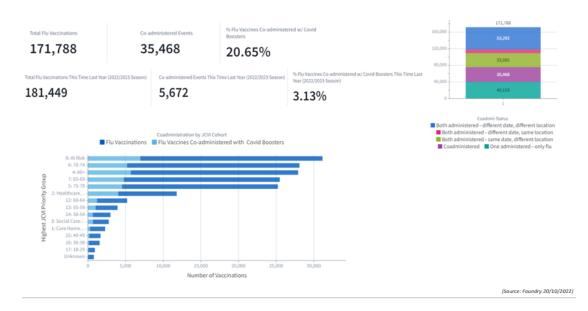


#### **Appendix 3: Flu Vaccination Uptake**

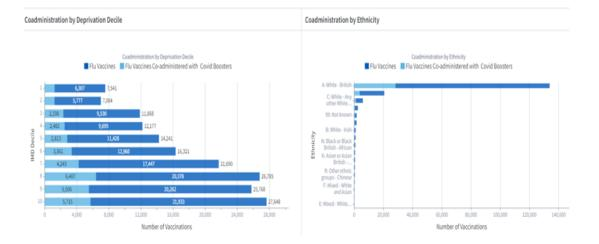
- Eligible population: 880,607
- Vaccines administered: 222,371 (23.95%)
- Remaining population: 658,236

(Source: Foundry 20/10/2022)





#### Appendix 4: Flu & COVID-19 Vaccination Co-administration



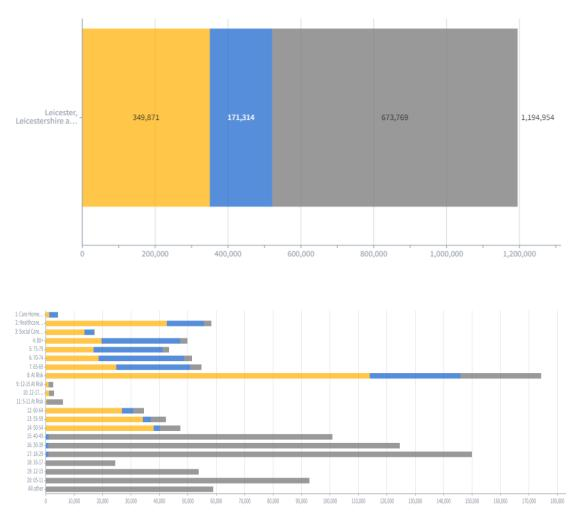
(Source: Foundry 20/10/2022)

#### **Appendix 5: COVID-19 Autumn Vaccination Performance**

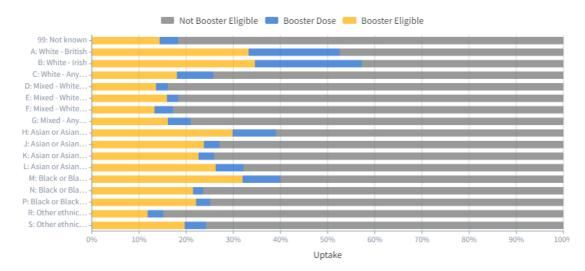
- Eligible Population 521,185 **1,173**
- Boosters administered 171,314 (32.3%) **125,602 (4.8%)**
- Remaining population 349,871

#### Кеу

- Grey: Not eligible
- Blue: Booster received
- Yellow: Eligible population remaining



- Largest vaccinations: at risk (31,927), 70-74 (30,044), 80+ (27,701) & 65-69 (25,983) cohorts.
- A few 18–49-year-olds have been vaccinated through the 'self-declare' route as they are not appearing in the health or at-risk groups (3,077).
- Top 3 uptake percentages: care homes (68.1%); 70-74 (58.4%); & 75-79 (56.0%).
- Largest impact in PCN populations: NW Leics: 20,811; Melton Syston & Vale: 15,595; & Rutland: 9,550
- Largest uptake percentages: Rutland: 22.5% (9,550); Melton Syston & Vale: 21.6% (15,595): & Bosworth; 21.1% (7,552).



# Appendix 6: COVID-19 Autumn Vaccination Ethnicity Uptake

## Appendix 7: LLR ICS COVID-19 Vaccination Uptake Performance by JCI Cohort & National / Midlands Comparison

(Source: NHSE 17/10/2022)

Equal to or greater than National Uptake	
Within the 70 <sup>th</sup> Percentile of National Uptake	
Below the 70th Percentile of National Uptake	

2VI	National	Midlands	LLR
1: Care Home Residents & Residential Care Workers	64.56%	67.81%	70.94%
2: Healthcare Workers	23.98%	24.17%	23.45%
3: Social Care Workers	17.86%	19.05%	19.53%
4: 80+	56.96%	58.49%	58.53%
5: 75-79	57.72%	60.01%	59.06%
6: 70-74	60.11%	60.63%	61.74%
7: 65-69	52.28%	50.34%	51.14%
8: At Risk	20.58%	21.47%	21.88%
9: 12-15 At Risk	8.40%	8.10%	5.82%
10: 12-17 Household contacts of immunosuppressed	0.81%	0.94%	1.11%
11: 5-11 At Risk	15.10%	18.09%	12.31%
12: 60-64	12.43%	12.90%	12.97%
13: 55-59	7.51%	7.69%	7.53%
14: 50-54	5.54%	5.44%	5.14%